


The Bauhaus Collection is a contemporary line of elegant Ballet Bar Merchandisers that evoke a sense of clean, sleek lines softened with round tubing arms. The minimalist look coupled with the warm Satin Chrome finish is designed to highlight your merchandise.



Arms are 16"L x 1" round with puck ends. Upright is 1" x 3" tubing. Base is 12" x 18". Levelers included. Satin chrome finish.

Accepts ball or twin wheel casters with 5/16" diameter stem that is 5/8" in length.



Base is 24" x 24". Levelers included. Satin chrome finish.

Accepts ball or twin wheel casters with 5/16" diameter stem that is 5/8" in length.

### **Ball Casters**



2" dia. - CTM65 2 1/2" dia. – CTM75

#### **Twin Wheel Casters**



2" dia., non-locking – TW12 2" dia., locking – TW12LK 2" dia., heavy duty - TWB58



## **Bauhaus Collection**



# Adjustable Single Bar Merchandiser BA45SC

Frame height adjusts 48" min to 72" max. Uprights are 1" x 3" tubing. Hangrail is 1 1/4" dia. x 48" long with puck ends. Base is 24" x 24". Levelers included. Satin chrome finish.

Accepts ball or twin wheel casters with 5/16" diameter stem that is 5/8" in length.





#### **Folding Easel BH80SC** Frame holds 22" x 28" sign. Easel is 1/2" x 1 1/2" tubing. Overall height is 60"H. Legs are 18"W each. Satin chrome finish.

Matches both the Bauhaus Collection and the Bauhas Curves<sup>™</sup>



The Bauhaus Curves Collection was introduced as a whimsical addition to the Bauhaus line. The curved hangrails allow you to create a continuous flow of merchandising. Most effectively used in boutique settings or vendor shops within department stores to create a unique environment.



Ball Casters

2" dia. – **CTM65** 2 1/2" dia. – **CTM75** 

#### **Twin Wheel Casters**



2" dia., non-locking – **TW12** 2" dia., locking – **TW12LK** 2" dia., heavy duty – **TWB58** 


#### Adjustable 4-Way Merchandiser BA47CRVSC

- Four individual S-Curved arms are 20"L x 1" dia. with puck ends. Arms independently adjust from 48" to 72"high.
- Upright is 1" x 3" tubing.
- Uses 30" x 24" of floor space.
- Base will accept twin wheel or ball casters.
- Levelers included.
- Satin chrome finish.

Accepts ball or twin wheel casters with 5/16" diameter stem that is 5/8" in length.




## Bauhaus Curves™















© 2024 Econoco Corporation 300 Karin Lane • Hicksville, New York 11801 800.645.7032 • info@econoco.com • www.econoco.com