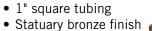




LINEA FIXTURE COLLECTION

EXTENDED 2-WAY RACK



• Frame is 28"W

• Hangbar extends 1" past



2-Way Rack 66"H x 30"W x 20"L. LNE2W



Adjustable Height 2-Way Rack Adjusts from 45"H to 72"H LNE2WADJ



LNE2W with Curved Bar

Curved Hangbar for 2-Way Rack Replaces existing straight bar on 2-Way Rack. 30"L with a 3" drop. Includes six tab stops on either side of drop. Statuary bronze finish LN2WCHB



Extended Ballet Bar Rack 66"H x 54"W x 20"L.

LNBBE



Adjustable Height Extended Ballet Bar Rack Height adjusts from 45" to 72" 54"W x 20"L. LNBBEADJ



Extended Ballet Bar Rack with Swivel Hangers 66"H x 54"W x 20"L. Each hang bar swivels independently and measure 25" long with tab stops. LNSWVBBE



Double Bar Rack with V-Brace 60"L x 20"W. Each hang bar adjusts from 45" to 72" high LNH60







FREESTANDING MERCHANDISING UNIT

- 1" square tubing
- Statuary bronze finish

Single Unit

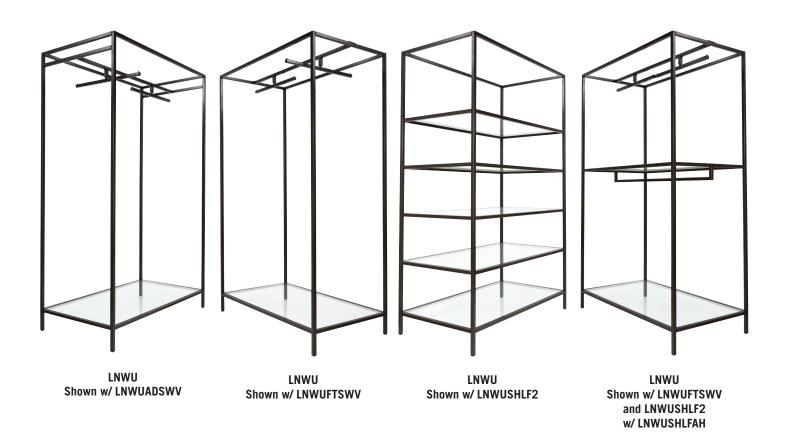
This unit is extremely versatile using any of the optional accessories we offer.

From double hanging to hanging and faceouts to shelving, this unit offers it all!

Includes tempered glass bottom shelf. The split shelf design saves on shipping costs! Each piece of glass meaures 26"x26" square x 3/16" thick. Overall dimensions are 90"H x 54"W x 28"L.

LNWU





WALL UNIT ACCESSORIES



Adjustable Swivel Hangbar

2 Swivel Hangbars: 25-1/8" each Adjusts in height utilizing the shelf pins on the Freestanding Unit.

LNWUADSWV



Adjustable Glass Shelf

Shelf measures 54"W x 28"L x 1"H. The split glass saves in shipping costs! Each piece of glass measures approximately 26"square. Adjusts in height utilizing the shelf pins on the Freestanding Unit. LNWUSHLF2





Fixed Height Swivel Hang bar

2 Swivel Hangbars: 25-1/8" each Mounts to the top rail of the Freestanding Unit.







Easily mounts to bottom of LNWUSHLF2 shelf with included hardware. 52" Long with a 3" drop.

LNWUSHLFAH



SIGN HOLDERS



LNSH3



Hangbar Sign Holder

Fits end of straight faceouts Holds 3.5"L x 3.5"H card stock Statuary bronze finish LNSH3



LNSH2

Saddle Mount Sign Holder

Magnetically sits on 1" square tubing. Holds 7"L x 5.5"H card stock Statuary bronze finish LNSH2



LN4SH4A

Table Top Sign Holder

Weighted base. Holds 7"L x 5.5"H card stock Statuary bronze finish LN4SHA



Bulletin Sign Holder

Weighted base. Holds 22"W x 28"H card stock Statuary bronze finish LNSH28



Card Frame with 4" Swedge Stem

Holds 5.5"H x 7"W card stock Statuary bronze finish LNSH57



Card Frame with 4" Swedge Stem

Holds 7"H x 11"W card stock Statuary bronze finish LNSH711

MERCHANDISING TABLES



Nesting Tables


Small Nesting Table 48"W x 24"L x 22"H Statuary bronze finish LNNTS2 Large Nesting Table 52"W x 24"L x 30"H Statuary bronze finish LNNTB2








Large Display Table


60"W x 26"L x 34"H. Middle shelf is adjustable. LNNTB2

















MANUFACTURER OF STORE FIXTURES AND DISPLAYS SINCE 1925